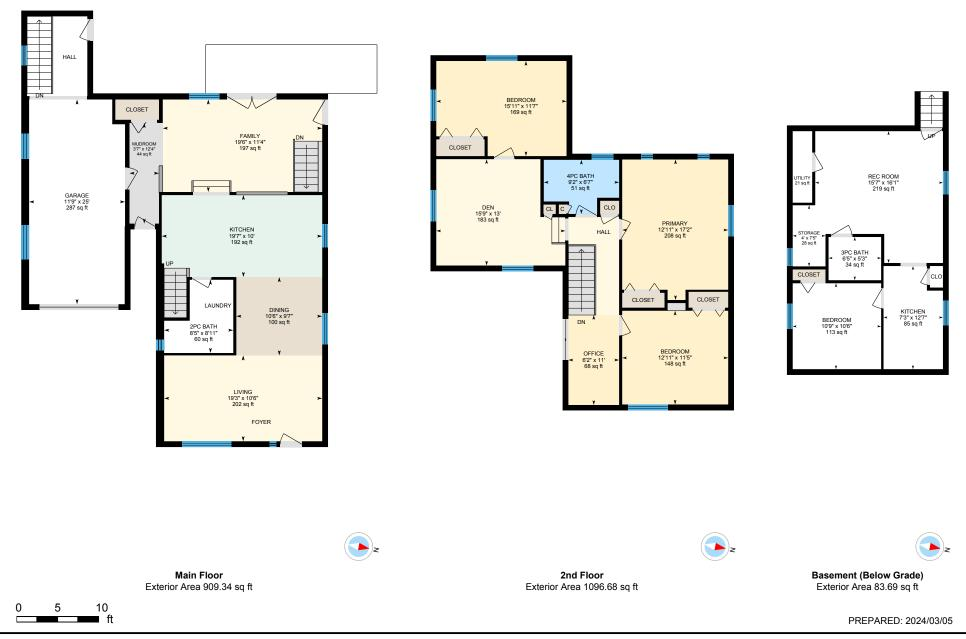
Main Building: Total Exterior Area Above Grade 2006.02 sq ft



Main Floor Exterior Area 909.34 sq ft


Interior Area 814.70 sq ft Excluded Area 479.12 sq ft HALL GARAGE 25' x 11'9" 287 sq ft MUDROOM 12'4" x 3'7" 44 sq ft CLOSET 2PC BATH 8'11" x 8'5" KITCHEN 10' x 19'7" LIVING 10'6" x 19'3" FAMILY 11'4" x 19'6" 192 sq ft 202 sq ft 197 sq ft DINING 9'7" x 10'6" 100 sq ft





2nd Floor Exterior Area 1096.68 sq ft Interior Area 982.90 sq ft





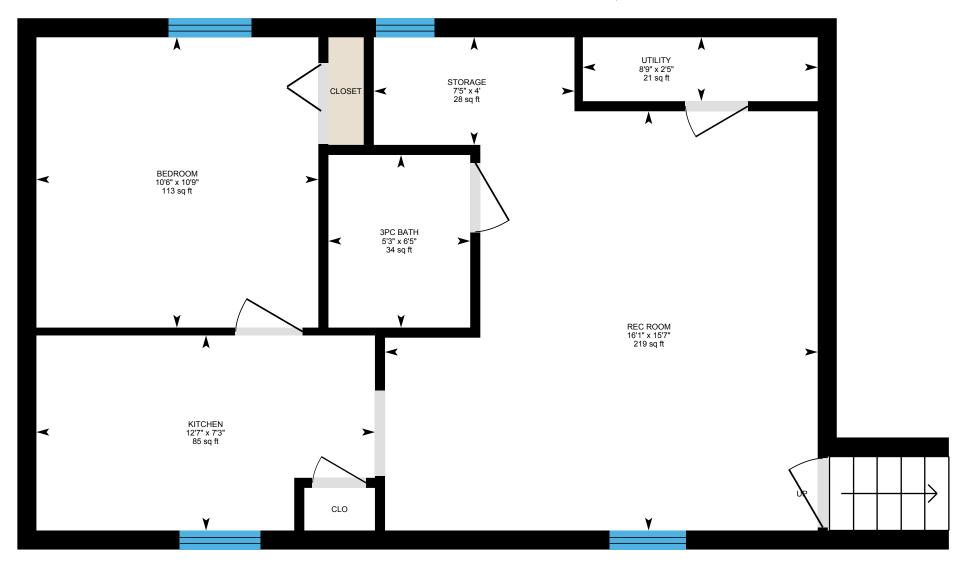




**⊡**iGUIDE

Basement (Below Grade) Exterior Area 83.69 sq ft

Exterior Area 83.69 sq ft
Interior Area 8.97 sq ft
Excluded Area 536.94 sq ft





PREPARED: 2024/03/05





## **Property Details**

#### **Room Measurements**

Only major rooms are listed. Some listed rooms may be excluded from total interior floor area (e.g. garage). Room dimensions are largest length and width; parts of room may be smaller. Room area is not always equal to product of length and width.

### Main Building

#### MAIN FLOOR

2pc Bath: 8'5" x 8'11" | 60 sq ft Dining: 10'6" x 9'7" | 100 sq ft Family: 19'6" x 11'4" | 197 sq ft Garage: 11'9" x 25' | 287 sq ft Kitchen: 19'7" x 10' | 192 sq ft Living: 19'3" x 10'6" | 202 sq ft Mudroom: 3'7" x 12'4" | 44 sq ft

#### 2ND FLOOR

4pc Bath: 9'2" x 6'7" | 51 sq ft Bedroom: 12'11" x 11'5" | 148 sq ft Bedroom: 15'11" x 11'7" | 169 sq ft Den: 15'9" x 13' | 183 sq ft

Office: 6'2" x 11' | 68 sq ft

Primary: 12'11" x 17'2" | 208 sq ft

#### **BASEMENT**

3pc Bath: 6'5" x 5'3" | 34 sq ft Bedroom: 10'9" x 10'6" | 113 sq ft Kitchen: 7'3" x 12'7" | 85 sq ft Rec Room: 15'7" x 16'1" | 219 sq ft

Storage: 4' x 7'5" | 28 sq ft Utility: 2'5" x 8'9" | 21 sq ft

#### Floor Area Information

Floor areas include footprint area of interior walls. All displayed floor areas are rounded to two decimal places. Total area is computed before rounding and may not equal to sum of displayed floor areas.

### Main Building

#### MAIN FLOOR

Interior Area: 814.70 sq ft Excluded Area: 479.12 sq ft Perimeter Wall Thickness: 8.7 in Exterior Area: 909.34 sq ft

#### 2ND FLOOR

Interior Area: 982.90 sq ft
Perimeter Wall Thickness: 8.7 in
Exterior Area: 1096.68 sq ft

### BASEMENT (Below Grade)

Interior Area: 8.97 sq ft
Excluded Area: 536.94 sq ft
Perimeter Wall Thickness: 8.7 in
Exterior Area: 83.69 sq ft

## Total Above Grade Floor Area, Main Building

Interior Area: 1797.60 sq ft Excluded Area: 479.12 sq ft Exterior Area: 2006.02 sq ft



### **iGUIDE Method of Measurement**

#### **Definitions**

Interior Area is a per floor calculation, made by measuring to the inside surface of the exterior walls. The footprint of all interior walls and staircases is typically included.

**Excluded Area** is a sum of the area of all rooms (measured to the inside surface of room walls) that are excluded from the Interior Area for a floor and the footprint of corresponding walls. Prescribed area exclusions can vary from region to region. Examples of exclusions are spaces open to below, garages, cold cellars, crawl and reduced height spaces.

Exterior Wall Footprint is the sum of the estimated area of the perimeter wall segments bounding both Interior and Excluded Areas.

Exterior Area is a per floor calculation, made by measuring to the outside surface of the exterior walls and is represented by the sum of the Interior Area and the Exterior Wall Footprint.

**Grade** is the ground level at the perimeter of the exterior finished surface of a house. A floor is considered to be above grade if its floor level is everywhere above grade.

Total Interior Area is the sum of all Interior Areas.

Total Excluded Area is the sum of all Excluded Areas.

Total Exterior Area is the sum of all Exterior Areas.

**Finished Area** is a per floor calculation made by adding all enclosed areas in a house that are suitable for year-round use based upon their location, embodying walls, floors, and ceilings and which are similar to the rest of the house. Footprint of walls is attributed to finished area only when the walls are bounding finished areas.

**Unfinished Area** is a per floor calculation made by adding all enclosed areas that do not meet the criteria for Finished Area. Exceptions are outdoor and non-walkable areas, for example porches or areas open to below. Footprint of walls is attributed to unfinished area only when the walls are exclusively bounding unfinished areas.

#### **Notes**

For exterior walls that are adjacent to the outside of the property, where typically only the interior side has measurement data, an estimation of the exterior wall thickness (as directly measured at the property) is used to calculate its footprint. Considerations are not made for varying wall thickness along the perimeter.

#### Disclaimer

All dimensions and floor areas must be considered approximate and are subject to independent verification.

#### **PDF Floor Plans**

- A. RECA RMS 2024: Color is used to indicate all included areas. Excluded and not reported areas are shown in white. Walls are always shown in black.
- B. ANSI Z765 2021: Color is used to indicate all finished areas. Unfinished and not reported areas are shown in white. Walls are always shown in black.

#### More Information About the Standards

- A. RECA RMS 2024: https://www.reca.ca/licensees-learners/tools-resources/residential-measurement-standard
- B. ANSI Z765 2021: https://www.homeinnovation.com/z765

